

BLOCK PLAN

Scale 1:500 @A3

Scale 1:1250 @A3

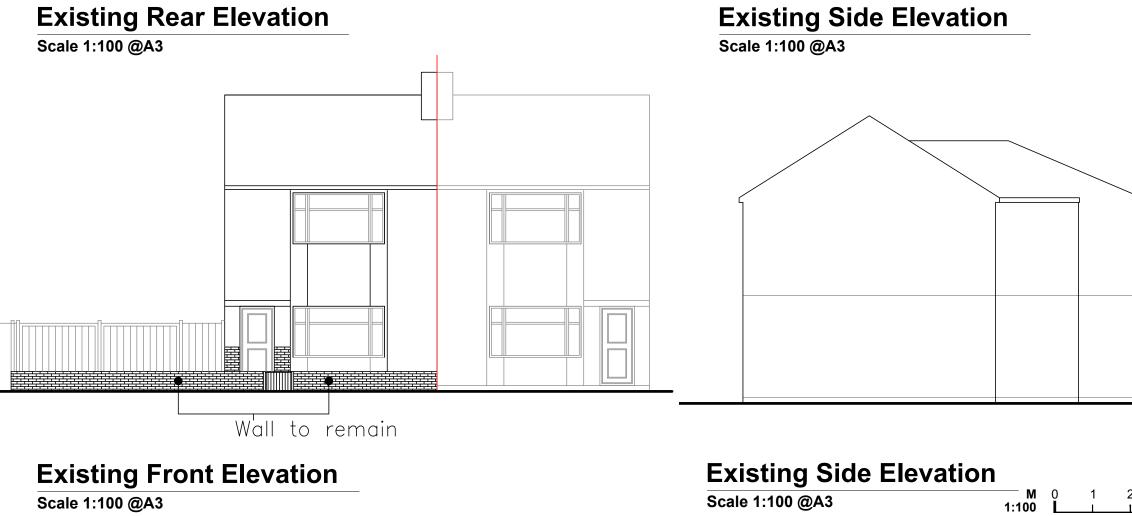
LOCATION PLAN

M 0 5 10 1:500 L I I

	construction this driver written or calculate 2. Any errors or diver referred to the origi 3. All dimensions to b 4. All drawings are to relevant consultant specifications. This warnir driver driver This warnir	nator.	h the d esence ealth
	A 03/08/22 A	MENDED PLANS BC	AT
		PLANNING ISSUE BC	AT D APPROVED
	tyler parket Planning and Archite	PS cture.	- AFPROVED
	66 Stratford Road, Shi 0121 744 5511 www.tyler-parkes.co.ul PROJECT	rley, Solihull B90 3LP k	
	DWELLING Extension to cr client ASCAR SHAH	eate annex	
	ADDRESS 1 TRENSALE AVEN COVENTRY. CV6 1/ DRAWING NAME		
	BLOCK PLA LOCATION PL -		
30 40 50	status RIBA Stage -	scale AS INDICATED	sheet A3
	PROJECT NO. 22053	DRAWING NO. (10)M-E01	REVISION A







	construction this d	f design development and lrawing must not be scaled	and only
	written or calculate 2. Any errors or dive	ed dimensions used. rgences should be	
	referred to the orig 3. All dimensions to		
	 All drawings are to relevant consultan specifications. 	b be read in conjunction wit ts drawings, schedules, an	th the Id
	This warni of an unus	ing symbol indicates the pro- sual or notable risk to the H y of contractors or occupan	ealth
	21/06/22	PLANNING ISSUE BC	AT
			D APPROVED
	Planning and Archite		
		irley, Solihull B90 3LP	
	Extension		
	ASCAR SHAH		
	1 TRENSALE AVEN COVENTRY. CV6 1		
	DRAWING NAME EXISTING E	ELEVATIONS	
	-		
	- STATUS	SCALE	SHEET
2 3 4 5 1 1 1	RIBA Stage -	AS INDICATED	A3 revision
	22053	(25)M-E01	-

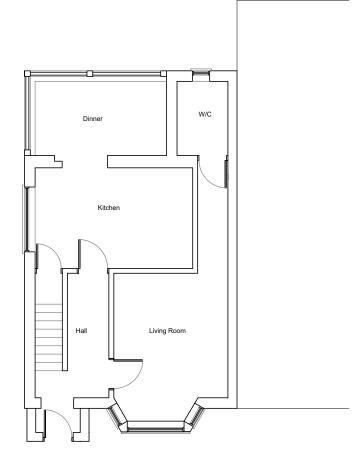
EXISTING FLOOR PLANS

Scale 1:100 @A3

М	0	1	2
1:100			1

EXISTING GROUND FLOOR PLAN

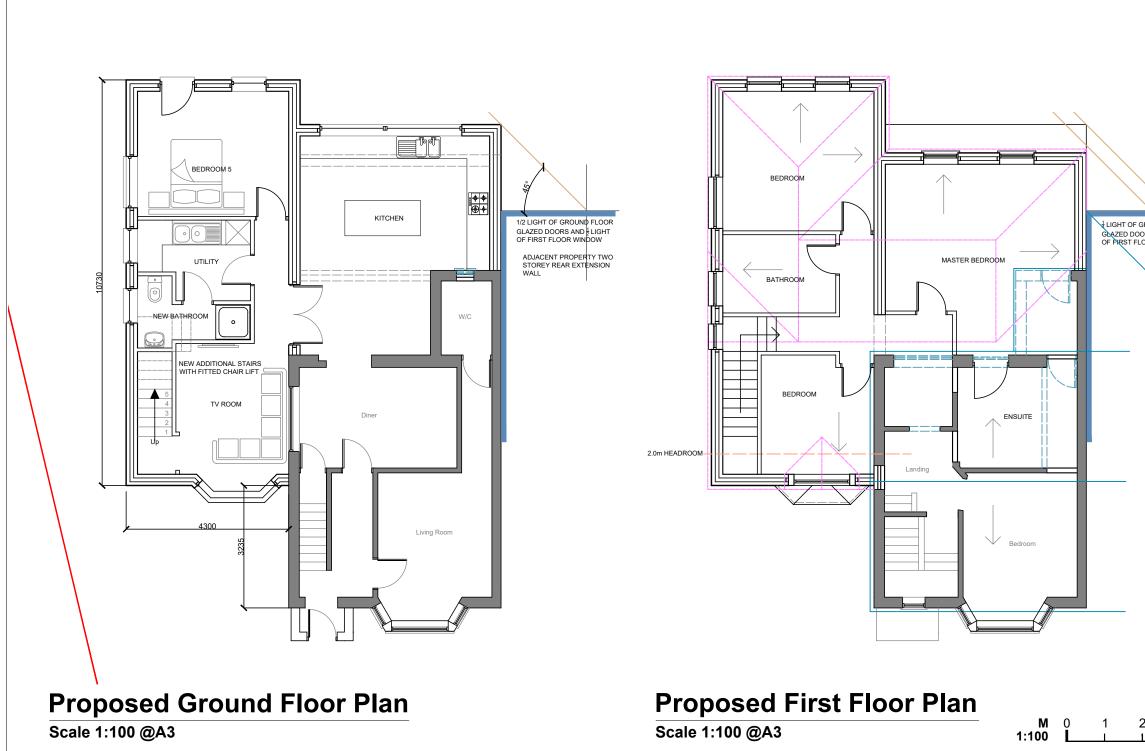
EXISTING FIRST FLOOR PLAN





			construction this di written or calculate 2. Any errors or diver referred to the orig 3. All dimensions to b 4. All drawings are to relevant consultant specifications. This warnin this warnin a unus	inator.	th the id esence ealth
			240922 REV. DATE IB VIC Planning and Archite 6 Stratford Road, Shi 0121 744 5511 WW.tyler-parkes.co.u PROJECT DWELLLING Extension client ADDRESS 1 TRENSALE AVEN COVENTRY. CV61 // DRAWING NAME	es cture. rley, Solihull B90 3LP k	AT AT D APPROVED
3	4	5 	RIBA Stage - PROJECT NO. 22053	scale 1:100 drawing no. (20)M-E01	SHEET A3 REVISION





2 3 4 5	PROJECT DWELLI Extension CLIENT ASCAR SHAF ADDRESS 1 TRENSALE COVENTRY. DRAWING NAME	Aren anen Archite ad, Shi es.co.ul NG AVEN CV6 1/ SEE	cture. rley, Solihull B90 3 k	PLAN	AT AT AT AT AT SHEET A3
	I 201/23 I 201/23 I 201/23 REV. DATE IVECTOR Planning and d6 Stratford Ro 0121 744 5511 WWW.tyler-park PROJECT DWELLI Extension CLIENT ASCAR SHAH ADDRESS 1 TRENSALE COVENTRY. DRAWING NAME PROPO - . STATUS	Aren anen Archite ad, Shi es.co.ul NG AVEN CV6 1/ SEE	AANING ISSUE	BC BC CHECKEL	AT AT AT SHEET
	I 201/23 I 201/23 I 201/23 REV. DATE IVIELT AT A CONTRACT AND A CONTRACT A	AMEN ISING Archite Arc	DED PLANNING ISSUE	BC BC CHECKEE	AT AT AT AT
	I 201/23 I 201/23 I 201/23 REV. DATE IVIELT AT A CONTRACT AND A CONTRACT A	AMEN ISING Archite Arc	DED PLANNING ISSUE	BC BC CHECKEE	AT AT AT AT
	I 201/23 I 201/23 I 201/23 REV. DATE IVIELT AT A CONTRACT AND A CONTRACT A	AMEN ISING Archite Arc	DED PLANNING ISSUE	BC BC CHECKEE	AT AT AT AT
	- 1201/23 - 21/08/22 REV. DATE Comparison of the second	AMEN F Archite ad, Shi es.co.ul NG	TAANING ISSUE	BC BC CHECKED	AT AT
	- 1201/23 - 210622 Rev. DATE Planning and 66 Stratford Ro 0121 744 5511 www.tyler-park PROJECT DWELLI Extension CLIENT ASCAR SHAH	AMEN ISS Archite ad, Shi es.co.ul NG	DED PLANNING ISSUE PLANNING ISSUE SUE DESCRIPTION CLURE.	BC BC CHECKED	AT AT
	- 1201/23 - 2106/22 REV. DATE DYLEC PO Planning and 66 Stration Ro 0121 744 5511 www.tyler-park PROJECT DWELLI Extension CLIENT	AMEN ISS Archite ad, Shi es.co.ul NG	DED PLANNING ISSUE PLANNING ISSUE SUE DESCRIPTION CLURE.	BC BC CHECKED	AT AT
	- 1201/23 - 2108/22 REV. DATE Flanning and 66 Stratford Ro 0121 744 5511 WWW.tyler-parks PROJECT DWELLLI	AMEN ISS Archite had, Shi es.co.ul	DED PLANNING ISSUE PLANNING ISSUE SUE DESCRIPTION CLURE.	BC BC CHECKED	AT AT
	- 1201/23 - 2106/22 REV. DATE Lyler point Planning and A 66 Stratford Ro 0121 744 5511 www.tyler-park PROJECT	AMEN ISS Archite had, Shi es.co.ul	DED PLANNING ISSUE PLANNING ISSUE SUE DESCRIPTION CLURE.	BC BC CHECKED	AT AT
	12/01/23 21/06/22 REV. DATE Lyler pa Planning and A	AMEN IS: Drk(DED PLANNING ISSUE PLANNING ISSUE SUE DESCRIPTION CLURE.	BC BC CHECKED	AT AT
	12/01/23 21/06/22 REV. DATE Lyler pa Planning and A	AMEN IS: Drk(DED PLANNING ISSUE PLANNING ISSUE SUE DESCRIPTION CLURE.	BC BC CHECKED	AT AT
	12/01/23 21/06/22 REV. DATE	AMEN F	DED PLANNING ISSUE	BC BC	AT AT
	12/01/23 21/06/22	AMEN	DED PLANNING ISSUE	BC BC	AT AT
					-
		pont.	ERADDED PLANING		1.
	1				
\mathbf{N}					
\mathbf{i}					
\mathbf{X}					
GR∲UND ŧLOOR OR\$ AND ½ LIGHT _OOR WINDOW					
¹ / ₂ LIGHT OF FIRST FLOOR WINDOW					
1					
		-			
)			
	of a	in unusi	ng symbol indicates ual or notable risk t of contractors or o	o the He	alth
	relevant cor specification	nsultant ns.	s drawings, sched	ules, and	ł
	4. All drawings	s are to	e checked on site. be read in conjunc	tion with	the
	referred to t	he origi			
	written or ca	alculate	d dimensions used	l.	and only
	1. For the purp	bose of	design developme awing must not be	nt and scaled :	and only
	GENERAL NO	TFS			