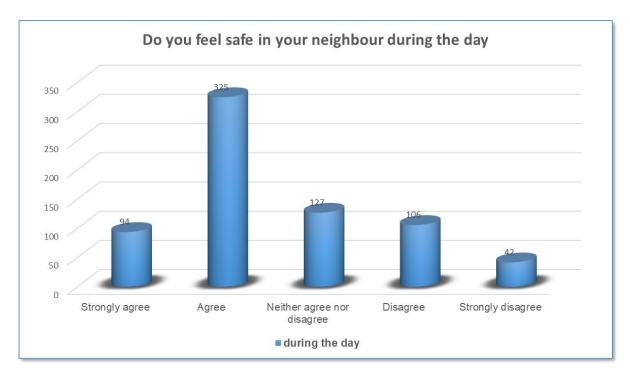
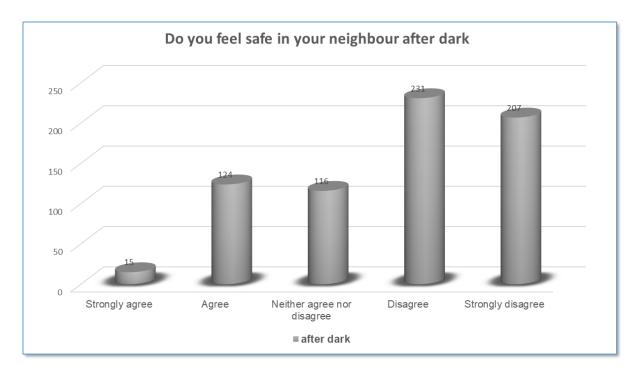
Appendix 3 - Results of Community Safety Partnership Consultation

A 12-week consultation was undertaken to obtain residents' views of crime in the city. A total of 696 responses were received.

Fear of Crime

In summary, residents generally felt safer during the daytime than at night in Coventry. Over 60% agreed or strongly agreed that they felt safe during the day. However, 63% disagreed or strongly disagreed when asked if they felt safe at night.

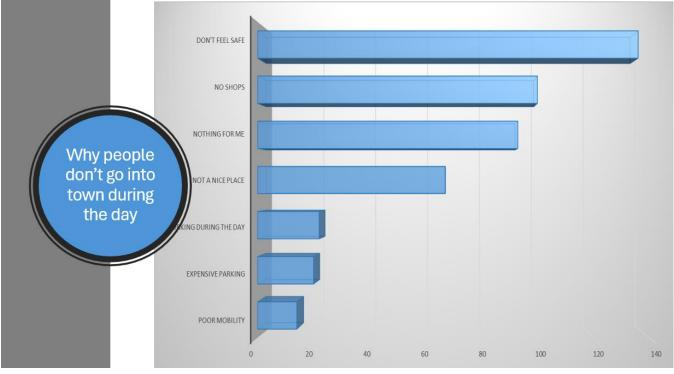


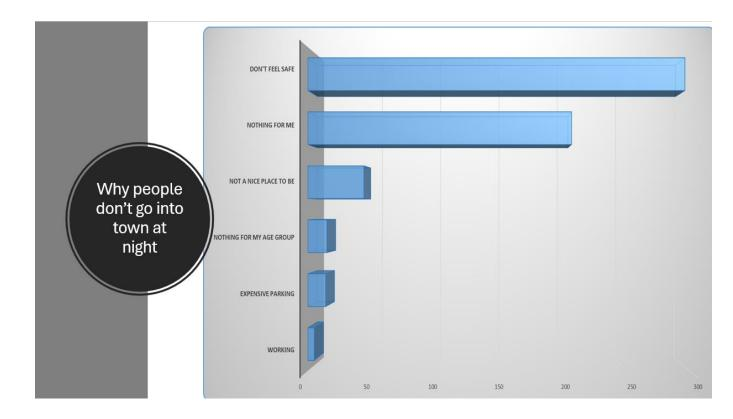


The survey also asked if residents visited the city centre during the daytime or at night. More people visited the city centre during the day (48.5%) than at night (83%). The reasons for not visiting varied; from a community safety perspective, the results indicated that residents did not feel safe. This sentiment was even more evident during the evening as many respondents stated that their reason for not visiting was due to safety concerns.



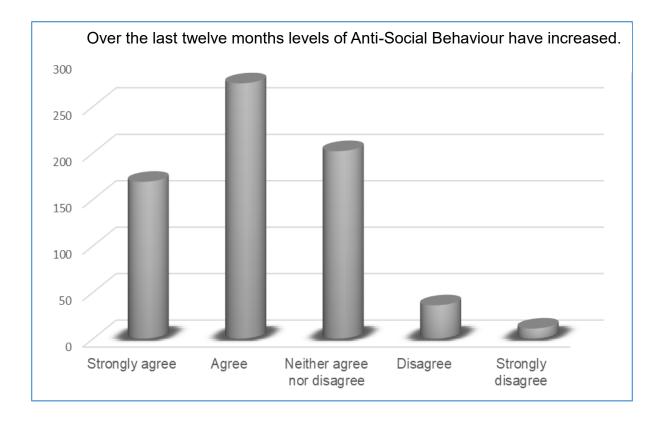


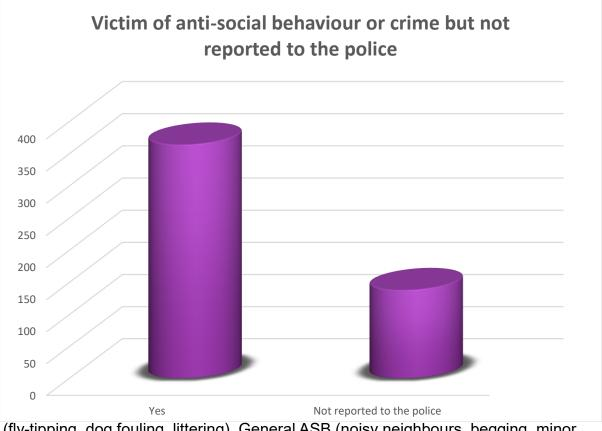




Anti-Social Behaviour and Crime.

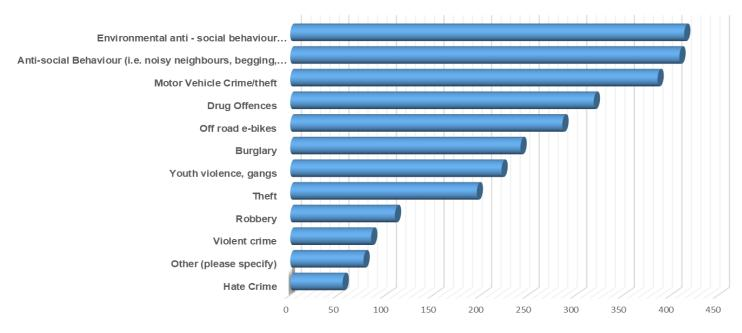
Residents felt that Anti-Social Behaviour (ASB) had increased over the last 12 months, with 64% agreeing that been an increase. Over 43.6% had been or knew a victim of crime or ASB. Of those responding "yes," 27.5% had not reported the issues to the police. When asked why not, 58.9% felt no action would be taken if it was reported, while others felt the issue wasn't significant enough to report.





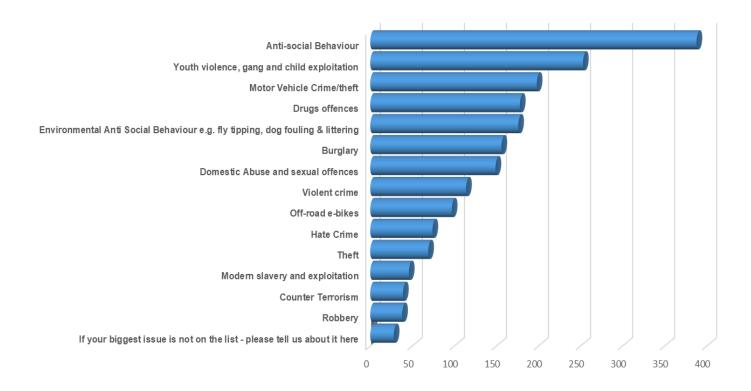
(fly-tipping, dog fouling, littering), General ASB (noisy neighbours, begging, minor damage) and Motor Vehicle Crime.

What do you think are the biggest crime and Anti-Social behaviour issues in your neighbourhood?



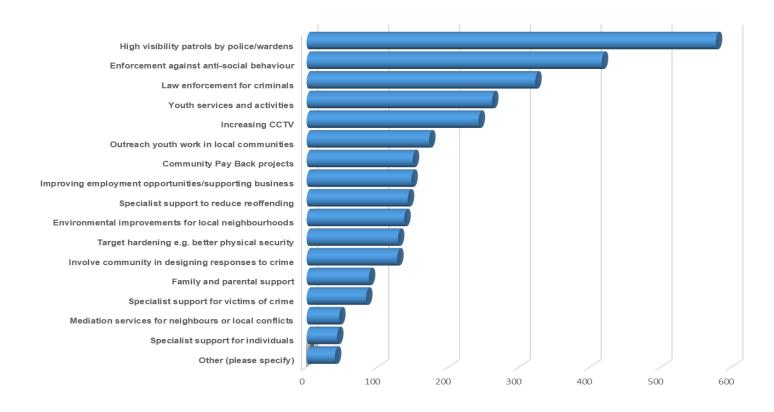
When asked about the Coventry Community Safety Partnership (CCSP) main priorities. The Top three priorities were ASB, Youth Violence, Gangs and Child Exploitation and Motor Vehicle Crime.

What do you think should be the main priorities for Coventry's Community Safety partnership to focus on



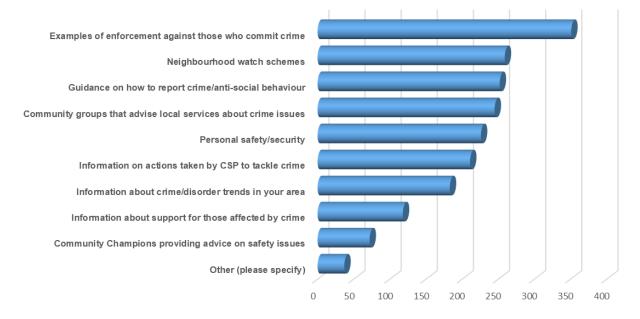
Residents suggested that the CCSP, we should prioritise high visibility patrols, enforce against ASB and law enforcement for criminals. They also recommended more youth services, and activities and increased CCTV.

What are the most effective ways that you think crime could be reduced in your neighbourhood and the city.



Residents believed they could help the community respond to crime by showcasing enforcement examples, supporting Neighbourhood Watch Schemes, and providing guidance on reporting crime and ASB. They also suggested the CCSP offer more information on local services related to crime and advice on personal safety and security.

How do you think Coventry's Community safety partnership could help local communities respond to ASB and crime in your area



Demographics

| | 16 - 24 | 25 - 34 | 35 - 44 | 45 - 54 | 55 - 64 | 65+ | Prefer not to say | Grand Total |
|-------------------|------------|------------|------------|------------|------------|-----|-------------------|----------------|
| Female | 6 | 35 | 69 | 84 | 99 | 76 | 10 | 379 |
| In another way | 1 | 1 | | | 1 | | | 3 |
| Male | 5 | 42 | 45 | 51 | 59 | 74 | 5 | 281 |
| Prefer not to say | | 2 | 1 | 1 | 2 | 2 | 19 | 27 |
| (blank) | | | | | | | | |
| Grand Total | 12 | 80 | 115 | 136 | 161 | 152 | 34 | 690 |

| How would you describe your ethnic background? (please select | | |
|--|-----|-------|
| one) White British | 512 | 74.5% |
| White Irish | 11 | 1.6% |
| White Gypsy or Irish Traveller | 1 | 0.1% |
| Other White Background | 37 | 5.4% |
| Mixed White and Black Caribbean | 6 | 0.9% |
| Mixed White and Black African | 1 | 0.1% |
| Mixed White and Asian | 1 | 0.1% |
| Other Mixed or Multiple Ethnic Background | 2 | 0.3% |
| Asian or Asian British Indian | 37 | 5.4% |
| Asian or Asian British Pakistani | 9 | 1.3% |
| Asian or Asian British Bangladeshi | 3 | 0.4% |
| Asian or Asian British Chinese | 7 | 1.0% |
| Other Asian Background | 3 | 0.4% |
| Black or Black British African | 3 | 0.4% |
| Black or Black British Caribbean | 5 | 0.7% |
| Other/Black/African/Caribbean background | 1 | 0.1% |
| Prefer not to say | 41 | 6.0% |
| Other (please specify) | 7 | 1.0% |

| Do you consider yourself | |
|--------------------------|--|
| to be? | |

| Budhist | 2 |
|------------------------|-----|
| Christian | 297 |
| Hindu | 9 |
| Jewish | 1 |
| Muslim | 16 |
| Sikh | 18 |
| No Religion | 195 |
| Atheist | 61 |
| Prefer not to say | 69 |
| Other (please specify) | 17 |

| Is the gender you identify with the same as your sex registered at birth? | | |
|--|-----|-------|
| Yes | 659 | 95.4% |
| No | 4 | 0.6% |
| Prefer not to say | 28 | 4.1% |
| | | 691 |

| What is your | |
|---------------------------|-----|
| sexual | |
| orientation? | |
| Bisexual | 24 |
| Gay | 19 |
| Heterosexual | 537 |
| Lesbian | 6 |
| Prefer not to state | 93 |
| Other (please specify) | 5 |
| | 684 |